# ready to play off we go!





by Sally Cathcart
illustrations by Graham Longdin





## OFF WE GO - CONTENTS

1.	JELLY ON A PLATE	Playing the piano/finding patterns	1
2.	COBBLER, COBBLER	Keeping a steady pulse/faster and slower tempo	5
3.	HEY, HEY LOOK AT ME	Using rhythm notation and language	9
4.	NO ROBBERS OUT TODAY	Using singing names so and mi	13
5.	OLD MISTER WOODPECKER	Introducing the crotchet rest/finding the thinking voice	19
6.	APPLE TREE	Introducing la, using fixed pitch	25
7.	ROW, BOAT, ROW	Introducing metre, bars and bar lines, singing from rhythm sol-fa	31
8.	HERE SITS A FAT CAT	Understanding phrases and labelling as same or different	37
9.	RAIN IS FALLING DOWN	Introducing singing names mi, re, do. Using fixed pitch	41
10.	MARY HAD A LITTLE LAMB	Introducing moving by step and the interval of a 2nd	45
11.	BELLS IN THE STEEPLE	Using singing names do, me, so. Introducing the interval of a 3rd	51
12.	I HAVE A DOG	Question and answer phrases, s-m-r-d, combining 2nds and 3rds	55

## 5. OLD MISTER WOODPECKER

Introducing the crotchet rest/finding the thinking voice

Old mis-ter wood-peck-er, sit-ting in a tree.

\*Old mis-ter wood-peck-er, sit-ting in a tree.

Old mis-ter wood-peck-er, tap-ping mer-ri-ly.

\*Old mis-ter wood-peck-er, tap-ping mer-ri-ly.

For the lines marked \*, let your fingers tap the rhythm pattern of the words. You can say the words very quietly or even silently as you do this.

#### Teacher's accompaniment



## Sally says...





Ask your teacher to tap the pulse while you tap the rhythm.

Can you hear two places where the beat keeps going and the singing stops?



Rhythm is made up of sound and silence. The silence is called a:



This is a crotchet rest:






A crotchet rest lasts for one beat.

To feel a rest lightly touch your shoulders and keep your voice silent.

Here's the rhythm of the first line of Old Mister Woodpecker. Tap it on your fingers or on the piano lid. Can you find something wooden to tap it on?



Teacher's accompaniment



## OLD MISTER WOODPECKER

#### IMAGINE:

The feel of putting on a pair of wet socks... URGH!

The taste of a lemon...

The sound of Mum or Dad's voice telling you to get up in the morning... OH NO!



To be a musician you have to be able to remember sounds, voices, songs and music in your head. We will call this the:



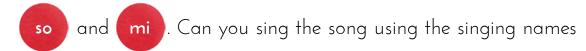
#### I CAN

- Sing the song from memory and touch my shoulders on the rests
- Tap the rhythm pattern of lines two & four on the piano lid and say the words using my thinking voice
- Play the rhythm pattern of lines two & four on a single note using a whole arm movement
- Sing the song and play the rhythm patterns

# Sally says...



Old Mister Woodpecker uses the same two pitches as No Robbers



following the patterns of the woodpeckers below?


Does it start on the higher note or the lower note mi








Add your answer below:



Copy out the rhythm of Old Mister Woodpecker in the box below. To draw a rest write a sideways Z with a C on the bottom.



## OLD MISTER WOODPECKER

# Ready to play...


Now you can sing the song with the singing names, it will be much easier to play on the piano.


Here are two places you can play it:






Can you find any more pairs of keys that work as Mark any keys you find on the keyboard below.






Once you can play the song, teach someone else in your family to tap the Woodpecker rhythm - then play it together!

Write a new rhythm for Old Mister Woodpecker to tap. It should have eight beats.



### RHYTHM MUDDLE

Here are the first line rhythms of Cobbler, Cobbler, No Robbers and Jelly on a Plate - but they've got in a muddle. Can you help to sort them out by connecting the right rhythm to the right picture?



## An introduction to ready to play!

This sampler is from ready to play, the brand new series of musicianship books by Sally Cathcart.

#### Musicianship for beginners and beyond!

Listening, internalisation, and musical understanding are encouraged from the very earliest stages in this colourful, attractive, and comprehensive series. Full of progressive and engaging activities that develop a secure and wide-ranging foundation, off we go! starts piano students on the path to being truly ready to play.



# Available now from alfreduk.com and all good music shops!

The official ready to play Youtube channel features performance examples and teacher's guides:

bit.ly/readytoplayYT

The official ready to play Souncloud profile features piano accompaniments and singing examples from the books: bit.ly/readytoplaySC

You are also invited to join our active, supportive Facebook group:
bit.ly/readytoplayFB





